


CENTURY PLYBOARDS (INDIA) LIMITED



This presentation and the accompanying slides (the "Presentation"), which have been prepared by Century Plyboards (India) Limited (the "Company"), have been prepared solely for information purposes and do not constitute any offer, recommendation or invitation to purchase or subscribe for any securities, and shall not form the basis or be relied on in connection with any contract or binding commitment whatsoever. No offering of securities of the Company will be made except by means of a statutory offering document containing detailed information about the Company.

This Presentation has been prepared by the Company based on information and at a which the Company considers reliable, but the Company makes no representation or warranty, express or implied, whatsoever, and no reliance shall be placed on, the truth, accuracy, completeness, fairness and reasonableness of the contents of this Presentation. This Presentation may not be all inclusive and may not contain all of the information that you may consider material. Any liability in respect of the contents of, or any omission from, this Presentation is expressly excluded.

Certain matters discussed in this Presentation may contain statements regarding the Company's market opportunity and business prospects that are individually and collectively forward looking statements. Such forward looking statements are not guarantees of future performance and are subject to known and unknown risks, uncertainties and assumptions that are difficult to predict. These risks and uncertainties include, but are not limited to, the performance of the Indian economy and of the economies of various international markets, the performance of the industry in India and worldwide, competition, the company's ability to successfully implement its strategy, the Company's future levels of growth and expansion, technological implementation, changes and advancements, changes in revenue, income or cash flows, the Company's market preferences and its exposure to market risks, as well as other risks. The Company's actual results, levels of activity, performance or achievements could differ materially and adversely from results expressed in or implied by this Presentation. The Company assumes no obligation to update any forward looking information contained in this Presentation. Any forward looking statements and projections made by third parties included in this Presentation are not adopted by the Company and the Company is not responsible for such third party statements and projections.



TABLE OF CONTENTS	PAGE N
Company Overview	04
Journey So Far	22
Recent Game Changing Initiatives	23
Building Blocks To Create Shareholder Value	24
Benchmarking with Best Corporate Governance	25
TAM vs CPIL's Market Share	26
Macro Outlook	27
ROADMAP: Journey to Rs 5,000 crore Revenue	34
CSR Activities	37
Anneyure: Last 5 years Financials	30

2021









Company at a Glance



One-Stop Shop Solutions wood panel company



CPIL's products and brands



Key Business Moats



Pan India Manufacturing Prowess



Robust Distribution Network



Strong Brand Presence



Key Milestones



Our Leadership and Execution Team



Management Vision



Corporate Presentation

COMPANY OVERVIEW

COMPANY AT A GLANCE

35 years of Existence	10,700+ Employees	No. 1 Wood Panel company in India	Only wood panel company to be present across value chain	12 Manufacturing Plants (9 Domestic & 3 Overseas)	Largest Plywood manufacturing capacity
18,000+ SKUs	Stringent marketing policies	2,200+ Dealers	18,500+ Retailers / Touch points	Market Capitalisation: Rs 12,175 crore (USD1.6bn)	27% Market Cap CAGR over last 10 years





ONE-STOP SHOP SOLUTIONS COMPANY

Companies	Plywood & Block Board	Doors	Deco Veneer / Plywood	Laminate	Particle Board	MDF
CENTURY PLY [®]	\odot	\odot	\odot	Ø	\odot	Ø
Greenply	\odot	\odot	\odot	\otimes	\otimes	\otimes
Greenlam Industries Limited	\otimes	\odot	②	\odot	\otimes	\otimes
GREENPANEL	\odot	\odot	\odot	\otimes	\otimes	\odot
ECONOMY - EXCELLENCE - ETNICS	\odot	\odot	\otimes	\odot	\otimes	\otimes
STYLAM	\otimes	\otimes	\otimes	②	\otimes	\otimes
RUSHIL DECOR LIMITED	\otimes	\otimes	\otimes	Ø	8	②

2021

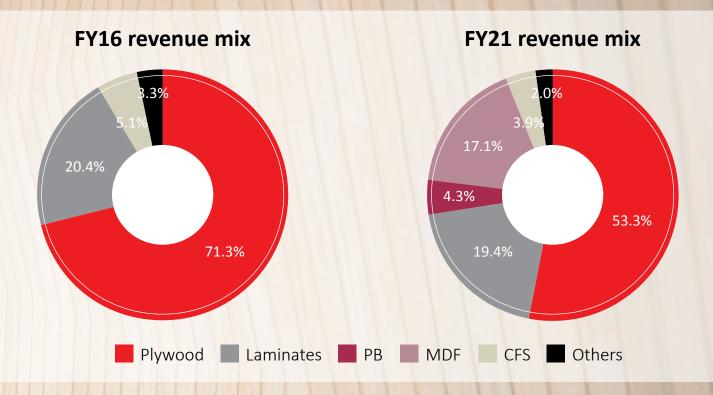




COMPANY OVERVIEW

ONE-STOP SHOP SOLUTIONS COMPANY

CPIL's evolution of business model over past 5 years



Leading to:

- Diversification into allied wood panel products
- Increasing contribution of higher margin products like MDF and Particle Board





KEY PRODUCTS AND BRANDS











































COMPANY OVERVIEW

KEY BUSINESS MOATS

Resilient BUSINESS MODEL with presence across products	Unprecedented focus on QUALITY	Strong BRAND recall	Strong MANUFACTURING prowess	Proven EXECUTION Capabilities	Robust and widespread Distribution NETWORK
25% MARKET SHARE in the organised PLYWOOD space	Fast IMPROVING MARKET SHARE in MDF and laminates	Strong CASHFLOW GENERATING company (Rs3.6bn in FY21)	NET CASH company in FY21	Sound BALANCE SHEET	ROCE RESILIENCE (21% in FY21) even in worst of times





PAN-INDIA MANUFACTURING PROWESS

Manufacturing Facilities

Plywood

- 1 Bishnupur, West Bengal
- 2 Chinnappolapuram, Gummidipoondi, Tamil Nadu
- 3 Taraori, Haryana
- 4 Kamrup, Assam
- 5 Bhachau-Kachchh, Gujarat
- 6 Roorkee, Uttarakhand

Laminate

Bishnupur, West Bengal

MDF

8 Hoshiarpur, Punjab

Particle Board

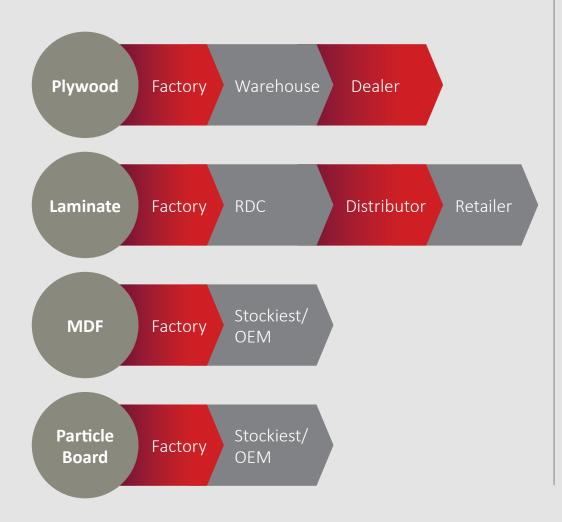
(9) Chinnappolapuram, Gummidipoondi, Tamil Nadu







DISTRIBUTION MODEL



ROBUST DISTRIBUTION NETWORK







STRONG BRAND PRESENCE

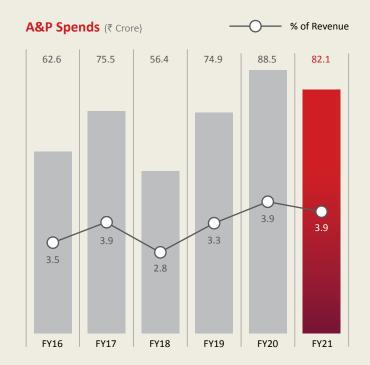
Highest A&P spends in the industry

Spent Rs 82 crore (3.9% of revenue) in FY21

Focus on premium brands across categories

Branding aggression has persisted despite sluggish market conditions over last 5 years

Aggression in brand spends





STRONG BRAND PRESENCE

Impactful TVCs in the past



CENTURY PLYBOARDS (INDIA) LIMITED

PF Ply - 1997



Khushiyon Ka Rangmanch -2014



Sab Sahe Mast Rahe 2 – 2016



Sab Sahe Mast Rahe – 2005



Century Laminates Brand -2015



Sab Sahe Mast Rahe Revamp -2017



World Anger Day – 2012



Sainik - 2015



Ply, Laminates, Doors – 2019

STRONG BRAND PRESENCE

Recent TVC campaigns driving market disruptions/innovations



ViroKill feature introduced – 2020



FireWall technology introduced – 2021



Sainik One Nation One Price implemented – 2021

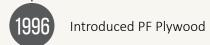


Innovative range of High Gloss Laminates - Lucida – 2021



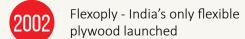
KEY MILESTONES

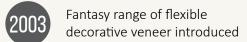


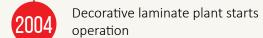














Merger of Cement and Ferro Alloys business with CPIL

Merger of Sharon Veneers Private
Limited, Sharon Wood Industries
Private Limited and Century Panels
Private Limited

- Guwahati plywood plant commences operation
 - First privately held Container Freight Station (CFS) at Kolkata Port starts
- 2013 Myanmar Commercial Veneer factory commences operations
- Laminate production capacity doubled to 4.8 million sheets
- Launch of Century Doors
 Set up of Laos Commercial
 Veneer unit

2016

November

2021

- Launch of new age products wood polymer composite and fiber cement board
- Particle Board unit in Chennai commences operation
- 2017 N
 - MDF unit commences operation in Hoshiarpur, Punjab
- 2018
- Pan-India launch of StarLine -0.8 mm laminates category
- Laminate capacity increased to 7.6 Mn sheets
- 2020
- Launched ViroKill feature across its plywood and laminate variants
- Engaged Boston Consulting Group for operational efficiency and cost management
- 2021
- Introduced the Firewall technology and launched Century Promise
- Century Gabon SUARL commences commercial production of commercial veneers
- Introduced 7x3 ft Laminate line, taking the overall capacity to 8.8 Mn sheets





BACKED BY STRONG LEADERSHIP TEAM

Promoters/Directors



Shri Sajjan Bhajanka Chairman & Managing Director

Age: 69 years Experience: 42 years

Background: Commerce Graduate



Shri Ajay Baldawa **Executive Director** Age: 64 years

Experience: 36 years

Background: B.E. Engg., M.Tech



Shri Sanjay Agarwal CEO & Managing Director

Age: 60 years Experience: 34 years

Background: Commerce Graduate



Shri Keshav Bhajanka

Executive Director Age: 32 years Experience: 11 years

Background: Graduate in accounting and finance from University of

Warwick, U. K.



Shri Vishnu Khemani Managing Director

Age: 69 years Experience: 43 years

Background: Science Graduate



Smt. Nikita Bansal

Executive Director Age: 32 years Experience: 10 years

Background: Graduate in Economics;

Minor in Business and Mathematics

from New York University



Shri Prem Kumar Bhajanka

Managing Director Age: 63 years Experience: 41 years

Background: Commerce Graduate



Shri Rajesh Kumar Agarwal

Executive Director Age: 51 years Experience: 30 years

Background: Commerce Graduate

Independent Directors



Smt. Mamta Binani

Age: 49 years Experience: 24 years Background: FCS, Advocate and

Insolvency Professional

Key Positions Held:

- Ex President of the Institute of Company Secretaries of India
- Trustee, Board of Directors of National Foundation of Corporate Governance, Ministry of Corporate Affairs



Shri J. P. Dua

Age: 69 years Experience: 44 years Background: MA (Eco.); LLB

Key Positions Held:

- Ex CMD of Allahabad Bank
- Ex Chairman of B.I.F.R



Shri Sunil Mitra

Age: 70 years Experience: 46 years

Background: Bachelor in Science;

IAS, 1975

Key Positions Held:

- Ex Revenue & Finance Secretary,

Govt of India



Shri Probir Roy

November

2021

Age: 77 years

Experience: 52 years

Background: M.Sc. (Chemistry); B.Sc. Chemical Engineering from

London University; M.B.A from

Leeds University

Key Positions Held:

- Ex MD of Bengal Chemicals & Pharmaceuticals Ltd.
- Ex Sheriff of Kolkata



Shri Vijay Chhibber

Age: 65 years Experience: 41 years

Background: Masters in History; IAS

1978

Key Positions Held:

- Ex Secretary, Ministry of Road Transport & Highways, Govt of India



Shri Debanjan Mandal

Age: 48 years Experience: 31 years Background: Law Graduate Key Positions Held:

- Main Partner, Fox & Mandal, leading law firm of India

- Consultant of Asian Development Bank



CENTURY PLYBOARDS (INDIA) LIMITED

Shri Amit Kiran Deb

Age: 73 years Experience: 47 years Background: B.A. (Hons.) in Political Science; M.A. in Political Science; Indian Administrative

Service (IAS) Key Positions Held:

- Ex Chief Secretary, Govt of West

Bengal



Shri Naresh Pachisia

Age: 59 years Experience: 38 years

Background: Graduate (Commerce); Amp From ISB, Hyderabad;

Certified Financial Planner (CFP) Key Positions Held:

- Founder and MD of Kolkata based SKP Securities Ltd-Leading stock broking firm of Eastern India

CENTURY PLYBOARDS (INDIA) LIMITED

COMPANY OVERVIEW

Core Professional team



Martin Alexander Cameron

Designation: MDF Head - Production & Quality

Age: 56 Years Experience: 39 years

Past Affiliations

Advance Fibre (Thailand), Nelson Pine Industries (New Zealand)

Educational Qualification

Diploma in Wood Panel Mfg Science



Navarun Sen

Designation: President - Panel

Age: 54 Years
Experience: 31 years
Past Affiliations

Unitech Wireless, Mahindra Holidays

Educational Qualification

MBA



Ashutosh Jaiswal

Designation: President International Trade, Shipping

and Logistics Age: 62 Years Experience: 40 years

Past Affiliations

Budhia Group, Dutta Exports

Educational Qualification

B.Sc Graduate



Shankho Chaudhary

Designation: President - Decoratives

Age: 60 Years Experience: 33 years Past Affiliations

Bycell Telecomm., Airtel

Educational Qualification

BA



Arun Julasaria

Designation: Chief Financial Officer

Age: 59 Years Experience: 33 years **Past Affiliations** Diana Tea, Mani Group

Educational Qualification

CA, CS



Inderpaul Singh

Designation: General Manager - HR

Age: 42 Years Experience: 20 years

Past Affiliations Indian Army

Educational Qualification

MBA





Core Professional team



Manik Paul

Designation: Chief Information Officer - SAP & IT

Age: 53 Years Experience: 30 years

Past Affiliations

Vikram Solar, Threveni Earth Movers

Educational Qualification

MCA



Anirban Sanyal

Designation: General Manager - Supply Chain

Management Age: 46 Years

Experience: 23 years

Past Affiliations

Fairtrade LLC, Reckitt Benckiser

Educational Qualification

MBA



Avtar Singh Bhullar

Designation: Senior Vice President -MDF & Particle Board

Age: 56 Years Experience: 30 years

Past Affiliations

Cera Sanitaryware, Greenply

Educational Qualification

MBA



Mitash Chatterjee

Designation: Senior General Manager - Marketing

Age: 52 Years Experience: 27 years

Past Affiliations

Reliance Telecom, Vodafone

Educational Qualification

 MBA



Nehal Shah

Designation: Chief Strategy Officer - Finance

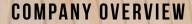
Age: 43 Years Experience: 16 years **Past Affiliations**

ICICI Securities, Antique Stock Broking

Educational Qualification

 $\mathsf{C}\mathsf{A}$





MANAGEMENT VISION — "SARVADA SARVOTTAM"

Our constant endeavour is to be 'Sarvada Sarvottam - The Best Always' in:



CUSTOMER FOCUS



2021



CPIL JOURNEY SO FAR...

Particulars	*FY08-15	FY16-20	FY21
Business Cycle	Upcycle	Downcycle	Downcycle
Revenue CAGR	14.8%	8.7%	-7.4%
EBITDA CAGR	18.0%	1.8%	6.4%
PAT CAGR	19.0%	-1.8%	21.4%
Average WCap days	98	89	71
Average OCF (Rs. Crore)	47	290	359
Average Net Debt (Rs. Crore)	285	385	-105
Average RoCEs	19%	*20.4%	20.2%

^{*}Note: RoCE during FY18-FY20 ranged between 17-18%

FY21: Year of Transformation with historical best profitability in worst of times

- Innovation and branding aggression sustained in FY21
- Intensified focus on cash collection driven by working capital discipline
- Significant deleveraging of Balance Sheet; Ended FY21 with net cash B/S
- Margins expand (despite operating deleverage) driven by production efficiencies and increasing share of MDF revenues
- RoCEs touch 20% despite the odds in FY21





RECENT GAME CHANGING INITIATIVES

Initiative	Year of Introduction	Positioning
Vector Consultants	FY18	The agency was hired in FY19. It has improved efficiency in supply chain management and distribution. It has also streamlined the allocation mix between plants and warehouses/stock points
ILP (Influencer Loyalty Program)	FY19	The Company introduced Century Pro Club, a carpenter loyalty program, making it possible for carpenters to aggregate points by scanning the QR code on the plywood through a dedicated app in exchange for a commission
SFA (Sales Force Automation)	FY20	Company implemented sales force automation with an objective to improve sales team productivity. SFA has ensured greater transparency on daily sales office movements and productivity and enhanced accuracy in sales forecasting
DMS (Distribution Management System)	FY21	DMS provides real time tracking of investories at the distributor's end. This program enables the organisation to track the secondary sales and inventory movement at the distributor's end
ViroKill	FY21	CPIL launched a unique nanotechnology-driven feature called Virokill (Anti-Viral, Anti-fungal and Anti-Bacterial) which was embedded into plywood, blockboard, laminate and veneer products with the assurance of killing viruses on 99.99% surfaces
BCG (Boston Consultancy Group)	FY21	CPIL hired BCG for cost optimisation and throughput enhancement in Dec'20. The first phase of the project ended successfully with MDF division reporting better realisation, enhanced production and SKU rationalisation. The 2nd phase has now begun in the laminate division with focus on operations/cost optimisation and sales (Go To Market)
FireWall	FY22	Company introduced Firewall technology in its Architect and Club Prime range of plywood products to delay the spread of fire and enhance interior safety, reinforcing the Company's 'Raho befikar' promise.





BUILDING BLOCKS TO CREATE SHAREHOLDER VALUE

CPIL

Scalable Business

- Large addressable market
- CPIL only player to have presence across segments
- Focus to intensify on MDF, Laminates and PB
- CPIL's Revenue/ TAM at mere ~6%

Sustainable Earnings

- Strong cashflow generation
- Lean Balance Sheet
- Capex in high growth and more organised segments
- RoCEs already at 20% despite worst of times

Strong Corporate Governance

- Experienced and Diversified professional Board
- Strong execution capabilities
- Aggressive Capex to be largely met from internal accruals

Sustainable Moats

- Most quality focused brand
- One stop-shop solutions player
- Robust distribution network
- Strong brand recall





BENCHMARKING WITH BEST CORPORATE GOVERNANCE

I. Core Values

- Experienced and diversified professional board
- Single business focus of next generation promoters
- No compromise on product quality
- Transparent and detailed communication to shareholders
- No equity dilution since past 17 years

II. Capital Allocation Strategy

- Capex to be met largely from internal accruals
- Invest only in products/ segments which fall within the wood panel space
- Invest in products/ segments which generate 20%+ RoCE

III. Deleveraging of Balance Sheet

- Lean balance sheet to accommodate growth and acquisitions
- Net cash balance sheet in FY21
- Rated AA for L.T. facilities and A1+ for S.T. facilities by ICRA





FY21: TAM VS. CPIL'S MARKET SHARE

Categories	TAM - Total Addressable Market (Rs Crore)	CPIL's Overall market share	CPIL's Organised market share
Plywood	22,500	5%	25%
Laminate	5,000	8%	15%
MDF	2,500	14%	15%
Particle Board	3,000	3%	9%
Total	33,000	6%	18%

Huge opportunity for CPIL to scale up in the wood panel space

- In FY21, CPIL's market share in overall WP space stands at mere 6%
- Aggressive Capex initiatives lined up over next 5 years
- Sustained branding aggression and recent game changing initiatives to drive market share gains for CPIL
- Unorganised (plywood & laminate) players are likely to remain under stress in near term driven by higher input costs and increase in working capital requirements

2021





MACRO OUTLOOK

Real Estate sector – Current Status Real Estate sector – Future Outlook Building
Materials – Proxy
play to real
estate sector

Building
Materials –
Sustainable,
Scalable and
Structural

Building
Materials –
Wood panels yet
to unlock value

Wood Panel sector – Current Status Wood Panel sector – Future Outlook





REAL ESTATE SECTOR - CURRENT STATUS


Residential real estate sector

- Residential segment has emerged stronger since the onset of Covid
- Low mortgage rates, Govt sops, stagnant property prices, robust hiring by IT/ITeS and continued Work-from-Home has driven resurgence in demand
- Tier I cities recorded sales of 66,548 units in Q2FY22, a 17% growth QoQ (Source: Liases Foras)
- New launches in Q2 were up 33% QoQ & 238% YoY at 62,812 units (Source: Liases Foras)
- Months inventory in major cities declined 15% QoQ and 39% YoY to 40 months (Source: Liases Foras)
- Tier I cities' unsold stock declined by 1% QoQ and 4% YOY to 896,404 units in Q2FY22 (Source: Liases Foras)
- Real estate prices have remained stagnant in tier I cities on QoQ and increased 1% on a YoY basis (Source: Liases Foras)

Commercial real estate sector

- India office net absorption has fallen to 19.9 msf in CY20 vs. 42 msf in CY19
- Grade A vacancy levels across cities have risen by over 300 bps to 16.6% till Jun'21





REAL ESTATE SECTOR - FUTURE OUTLOOK

Residential real estate sector

- Demand for residential segment is likely to remain buoyant in the near to medium term driven by low mortgage rates, stagnant real estate prices and robust hiring outlook for IT/ITeS space
- We expect unsold stock to deplete over the next 3-4 years driving significant increase in the rate of occupation of premises.
- Major real estate players have lined up significant launches from H2FY22. This is likely to drive the upturn in the real estate cycle over the next 18-24 months

Commercial real estate sector

- While the 2nd Covid wave has led to further rise in vacancy levels, we expect this trend to reverse from H2FY22
- The revival is likely to be driven by pick up in vaccinations accompanied by a gradual return to offices





BUILDING MATERIALS — AN 'S.S.S' OPPORTUNITY

Building Materials is a preferred proxy play to the real estate sector driven by:

Sustainability in revenue

- Gradual transition from unbranded to branded products
- Shortening of renovation cycle in India

Scalable opportunity

- Large addressable market
- Per capita consumption of major building material categories significantly lower compared to developed economies
- Inherent growth at more than 1x GDP
- Branded categories to continue to gain market share from regional / unorganised counterparts

Structural theme - Big getting bigger

- Leader leads the way in an upcycle and remains resilient in a downcycle
- Multiple product and multi-location model drive structural growth for the leader





BUILDING MATERIALS: WOOD PANELS AT DEEP VALUE?

Building Material Categories	Industry size (Rs crore)	Mcap of key listed players (Rs crore)	Mcap / Industry size (x)	Key Players
Wires, Cables and Switchgears	71,000	146,564	2.1	Havells, Polycab, KEI, Finolex Cable, Vguard
Paints	50,000	453,040	9.1	Asian Paints, Berger, Kansai, Akzo, Indigo
Fans, lighting and other consumer appliances	48,500	148,038	3.1	Havells, CG Consumer, Bajaj Electricals, V-Guard
Plastic Pipes	42,000	107,251	2.6	Astral, Supreme, Finolex, Prince, Apollo Pipes
Wood Panel	33,000	22,390	0.7	Century Plyboards, Greenpanel, Greenlam, Greenply, Rushil, Stylam
Tiles	25,000	32,613	1.3	Kajaria, Somany, Prism Johnson, AGL, OBL
Adhesives and construction chem	15,000	173,710	11.5	Pidilite, Astral
Sanitaryware	4,500	11,816	2.6	Cera, HSIL, SHIL
Asbestos cement sheet	4,000	8,904	2.2	HIL, Visaka, Everest, Ramco, Sahyadri

Note: CMP of 26th October taken in consideration for Mcap calculation



WOOD PANEL SECTOR — CURRENT STATUS

Segment	Size (Rs crore)	Normalised Growth rate
Plywood	22,500	6-8%
Laminates	5,000	10-12%
MDF	2,500	15-20%
Particle Board	3,000	10-15%
Total Wood Panel Industry	33,000	8-10%

- The size of the wood panel industry stood is pegged at Rs 33,000 crore in FY21
- Wood panel industry is getting more organised with higher growth coming from more organised segments like MDF and Laminates
- Besides occupation of premises, replacement demand continues to be a dominant growth driver for the industry
- After witnessing a subdued demand cycle over the past 4-5 years, the increasing rate of occupation of premises in the recent past has driven sharp improvement in demand for wood panel products
- MDF continues to remain the fastest growth category driven by increasing acceptance, faster replacement to cheap plywood and rising modular furniture demand





WOOD PANEL SECTOR — FUTURE OUTLOOK

The wood panel industry is expected to become further organised with incremental growth coming from more organised segments like MDF and Laminates

The industry is expected to grow in double-digits over the next 5 years driven by low base (of past 5 years), renovation demand and higher rate of occupation of premises

MDF industry would continue to grow faster at 15-20% CAGR over the next 5 years driven by rising demand for modular furniture, sustained replacement to cheap plywood and rising modular furniture exports from India

Organised plywood players are likely to witness increased growth traction over the next few years driven by strong inherent demand and market share gains from their unorganised counterparts

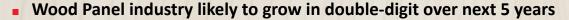
Unorganised plywood and laminate players are likely to remain under stress in the near term driven by sustained rise in input costs and higher working capital requirements

Input costs like phenol, melamine, paper and timber are likely to remain at elevated levels in the near term

2021



ROADMAP: JOURNEY TO RS 5,000 CRORE REVENUE



- MDF and Particle board industry to grow in excess of 15% CAGR
- Organised plywood and laminate industry to grow in double-digits
- CPIL's branding aggression to accelerate across wood panel segments
- Increase market share in plywood segment driven by:
 - Recent 'Out of Box' initiatives
 - Aggressive brand spends
 - Market share gains from unorganised and regional counterparts in particular
- Augment market share in relatively more organised segments like MDF and Laminates over the next 5 years
 - To drive better profitability and improve overall RoCEs
- Expect revenue to touch Rs 5,000 crore by FY26 (implied 19% Revenue CAGR over FY21-26)





JOURNEY TO RS 5,000 CRORE

- Large addressable market + Strong OCF = Reinvestment opportunity
 - Current Gross Block at Rs 1,140 crore (created over past 35 years)
 - To initiate capex of Rs 1,230 crore over next 5 years entirely from internal accruals
 - Lean balance sheet to sustain largely debt free through the period
- Major Capex to be initiated in higher growth and RoCE segments
 - MDF: Rs 850 crore
 - Plywood: Rs160 crore
 - Laminate: Rs 150 crore
 - Particle Board: Rs 70 crore
- Expect RoCEs to scale higher over the next 5 years
 - RoCEs remained resilient in the worst of times (FY17-20)
 - Reinvesting capital in higher RoCE generating product segments
 - Sustenance of lean balance sheet despite aggressive capex plans over next 5 years

2021





ROADMAP IN CHARTS



CPIL's revenue to grow at 19% CAGR (Rs. Crore) FY26 FY25 FY24 FY23 FY22

2101

FY21



Capex break-up over next 5 years

(Rs. Crore)

Plywood	160
Laminate	150
MDF	850
Particle Board	70

Total - 1230



OUR CSR ACTIVITIES

Healthcare activities

- Marwari Relief Society: Provides support to the operations and running kitchen at the hospital
- Dr Bholanath Chakraborty Memorial Trust: Provides support to medical research and treatment
- Nature Care and Yoga Centre: Provides support to upgrade facilities in Nature Cure & Yoga Centres
- Tata Medical Centre: Support to the hospital for treating cancer
- CanKids...KidsCan: The Company has supported establishing a new centre in Kolkata and providing support to their day-today operations

Animal welfare activities

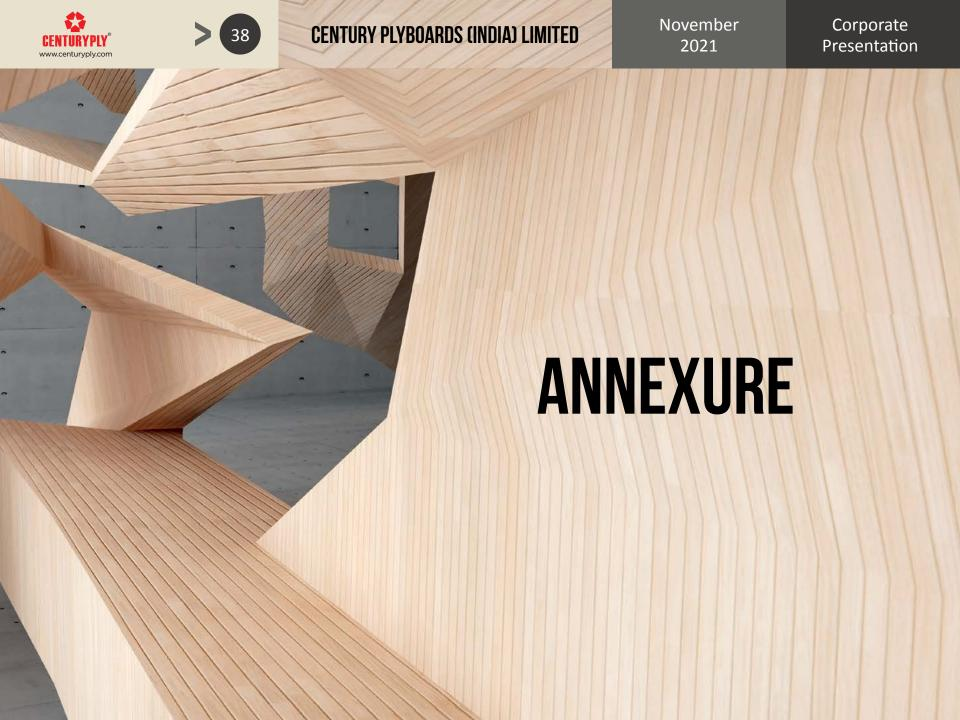
• Calcutta Pinjrapole Society: The Company provided support for building a new hospital for the treatment of cows at Sodepur

Educational support

- Friends of Tribal Society: The Company adopts Ekal Vidyalayas in tribal areas
- Udayan Care: The Company provides educational support to the girls for school / college / higher studies and vocational studies
- Morning Glory School: The Company provides educational and support to children with mental retardation, autism and cerebral palsy.
- Kurpai Unnayani Society: The Company provides financial assistance to educational infrastructure development

Environmental support

• The Company supports farmers with the supply of eucalyptus clones under its Plantation Project



OUR TRANSFORMATION OVER LAST 5 YEARS

Revenues

(₹ Crore)

FY21	2,113.48
FY20	2,282.68
FY19	2,263.83
FY18	1967.22
FY17	1782.46

EBITDA

(₹ Crore)

FY21	334.25
FY20	315.18
FY19	306.43
FY18	312.72
FY17	314.71

EBITDA Margin

(₹ Crore)

FY21	15.8%
FY20	13.8%
FY19	13.5%
FY18	15.9%
FY17	17.7%

PAT

(₹ Crore)

FY21	192.07
FY20	158.17
FY19	158.76
FY18	156.64
FY17	185.56

Interest Cover

(x)

FY21	25.17
FY20	6.65
FY19	5.75
FY18	7.09
FY17	9.16

Working Capital

(Days)

FY21	71
FY20	72
FY19	85
FY18	87
FY17	94





CENTURY PLYBOARDS (INDIA) LIMITED

OUR TRANSFORMATION OVER LAST 5 YEARS

OCF

(₹ Crore)

FY21	358.9
FY20	426.0
FY19	225.9
FY18	283.4
FY17	223.0

Net Debt

(₹ Crore)

FY21		(104.54)
	FY20	167.59
	FY19	445.62
	FY18	343.78
	FY17	362.34

Debt/EBITDA

(x)

FY21	0.24
FY20	0.64
FY19	1.53
FY18	1.15
FY17	1.32

Debt/Equity

(x)

FY21	0.02
FY20	0.05
FY19	0.18
FY18	0.43
FY17	0.59

RoE

(%)

X-7	
FY21	16.43
FY20	15.49
FY19	17.58
FY18	20.26
FY17	30.10

RoCE

(%)

FY21	20.00
FY20	17.60
FY19	17.88
FY18	17.21
FY17	22.89





ANY QUESTIONS?

For further information, please contact:

Nehal Shah

Chief Strategy Officer
Century Plyboards (I) Ltd
Email: nehal@centuryply.com